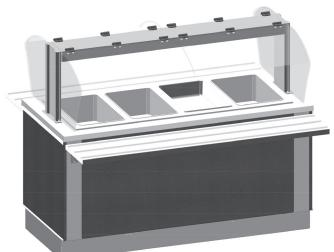
MODULAR ISLAND HOT FOOD COUNTERS





Model MPHC-4-I Shown with optional toe plates and optional tray slides.




Optional Document Holde

Optional Paper Towel Dispenser

Optional Spray Optional Glove Box Bottle Holde

Holder/Dispenser

Standard Laminated Panel Finishes



Other Plastic Laminate Finishes Available

□ Specify

Item # _____ Quantity _____

Project _____

MODELS

D MPHC-3-I D MPHC-4-I □ MPHC-6-I

M - POWER[™] Series

- Durable all-welded stainless steel rigid frame
- Attractive, lightweight *M-POWER* food guard for dual-sided self-service
- Lightweight, easy mobility with 30" width for doorway passage
- Heavy duty 14-gauge stainless steel countertop
- Heated wells offer longer holding times with more accurate temperatures
- Interchangeable stainless steel or laminate exterior panels match or complement any décor
- Stainless steel or optional laminate hinged doors on access side
- 8' power cord with plug
- 6" heavy-duty swivel casters, 2 ea. with brake
- Optional fold-down 12" stainless steel 'V' ridge tray slides, removable without tools, are available
- Optional powder coated toe plates, hinged for easy access, available in a variety of colors
- Optional patented *TIGHT LINK*[™] interlocking mechanism eliminates vertical and horizontal gaps between counters is available
- Available in 2 6 hot food pan models



OPTIONS & ACCESSORIES

Food Guard

- □ LED light
- Heat strip
- □ Special color frame epoxy finish (black is standard) Specify

Tray Slides (Optional)

□ 2" below counter □ 4" below counter

Counter Height

□ 34" high

Inset Base Panel(s)

□ Stainless steel (standard) □ ³/₄" Laminated MDO board

□ 32" high

□ Graphic design Specify P-lam

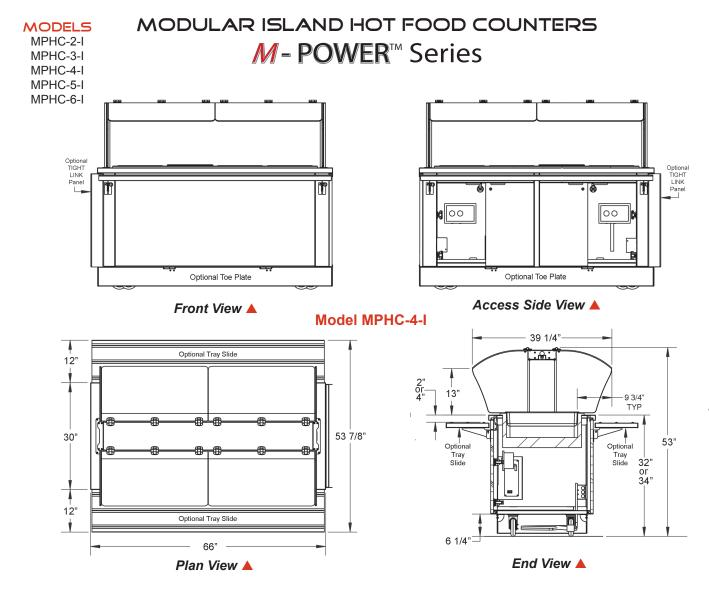
Hinged Doors With Locks

- □ Stainless steel (when stainless panel finish is ordered)
- □ ³/₄" laminated MDO board (to match laminate panel finish)


Other Options/Accessories

- Epoxy finish toe plate (to match food guard frame)
- □ Stainless steel toe plate
- □ TIGHT LINK interlocking mechanism
- □ Stainless steel spray bottle holder in door
- □ Stainless steel paper towel holder/dispenser in door
- □ Stainless steel document holder in door
- □ Stainless steel glove box holder/dispenser in door

MULTITERIA • 4900 W. ELECTRIC AVENUE • WEST MILWUAKEE, WI 53219 OFFICE: 414.902.6400 • FAX: 414.902.6446 • INFO@MULTITERIAUSA.COM • WWW.MULTITERIAUSA.COM



Available Food Guard/Kick Plate Colors



SPECIFICATIONS

General:

Provide Multiteria Model MPHC--I, to be constructed with heavy-duty all-welded Provide Multiteria Model MPHC-_____1 to be constructed with neavy-outy an-wended stainless steel rigid frame. Countertop to be manufactured with 14-gauge stainless steel with 1½" top turndown. All welds to be ground and polished to provide #4 finish. Counter to have easily removable stainless steel front/end panels. Fold-down 12" wide stainless steel tray slides (optional) are full-length with triple 'V' ridge top surface, and are removable without tools. UL listed electrical and sanitation

Body Frame:

Core and shell is 100% stainless steel structural channel supports, all TIG welded in place, no rivets or fasteners. Stainless channel supports are used to reinforce drop-in hot wells. Body frame is designed to accept optional TIGHT LINK™ (patented) fastening system for multiple counters. Base to be furnished with removable stainless steel undershelf. Undershelf depth to allow 4" clear open space for mechanical connections during installation. Unit has four ea. 6" heavy-duty swivel casters, two ea. with brake.

Front & End Panels:

All stainless steel panels are to be 18-guage. Optional millwork laminated panels are $\frac{1}{2}$ thick with standard plastic laminate on front and white laminate interior. Panels shall be removable for service access. Laminated end panels shall be removable without tools. Food Guard:

Designed for double-sided self-service and includes curved acrylic panels hinged to a powder coated (black color standard) center frame. Hinged acrylic panels lift for easy cleaning access

MODEL DETAILS

Model	Counter Length	No. of Wells	Electrica Watts	al (208V/ Amps	1 phase) NEMA	Ship Wt. (Lbs.)
MPHC-2-I	48"	2	2415	11.6	6-15P	420
MPHC-3-I	54"	3	3615	17.4	6-30P	475
MPHC-4-I	66"	4	4815	23.2	6-30P	530
MPHC-5-I	80"	5	6015	28.9	6-50P	635
MPHC-6-I	94"	6	7215	34.7	6-50P	740

Hot Well Units:

Provide with drv/moist electric 208-volt hot food wells that are 9.56" in overall height and 23.63" in overall depth. Well assembly has stainless and aluminized steel housing with a metal sheathed heating element, easy-locking hardware for installation, and a remote thermostat with lighted power switch. Wells have manifold 1" NPT drains with solid brazed fitting joints for durability and flat screens to simplify cleaning and hold pans level. Four, five and six well counters have split controls (2 / 2, 2 / 3, 3 / 3)

Optional TIGHT LINK™ System

Patented system features slide in panels that link adjacent counters together their entire depth and height to eliminate top, front and rear horizontal and vertical gaps between equipment. Linking panels are open to allow mechanical connections to run through adjoining counters without having to cut access holes, reducing the number of building mechanicals required to connect equipment. Limited Warranty:

Core and shell has a lifetime warranty against weld or structural support failure.





MULTITERIA · 4900 W. ELECTRIC AVENUE · WEST MILWUAKEE, WI 53219

OFFICE: 414.902.6400 • FAX: 414.902.6446 • INFO@MULTITERIAUSA.COM • WWW.MULTITERIAUSA.COM

Multiteria reserves the right to modify specifications or discontinue models without prior notification.